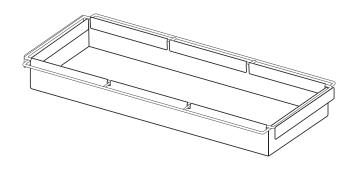
## **Underbed Storage**



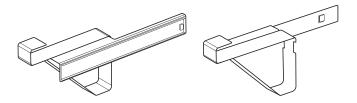
## **Components**

### 1x Storage Basket + Slides attached



### 2x End Supports +Slides attached

(Right & Left handed)

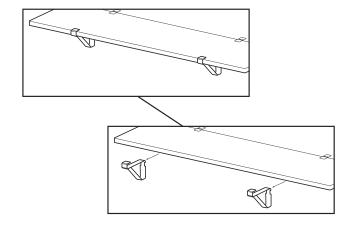




## Remove end supports

If you're adding the storage basket to an already assembled Floyd Bed, first disassemble your ratchet straps so you can remove the two end supports on the side of the bed where you want to attach the storage basket.

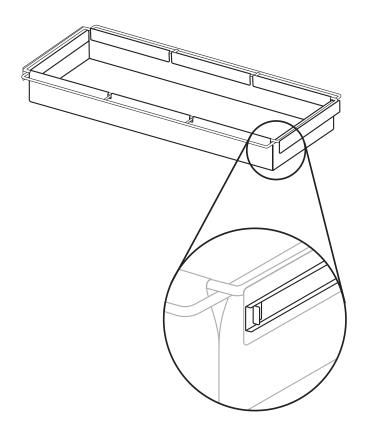
If you're setting up the storage basket with a newly purchased Floyd Bed, skip to step 2.





# Attach storage basket to bed frame

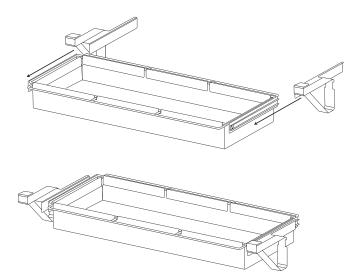
Identify the front of the basket by locating the tabs sticking out at the end of the slides.





## Attach end supports to basket

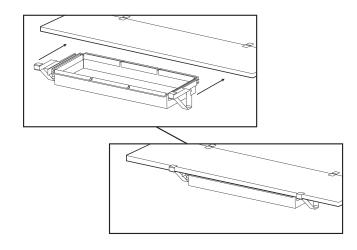
From the back of the basket, slide each end support onto the basket until the slides are fully engaged  $(\times 2)$ .





## Attach storage basket to bedframe

As an assembled unit, slide the storage basket onto the panel. Make sure to align the end supports with the middle supports on the bed frame.





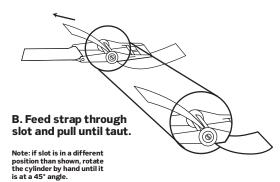
## Re-tighten the ratchet straps

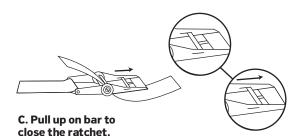
To complete your set up, re-tighten your ratchet straps!



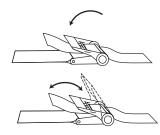


A. Open ratchet all the way.





D. Fully close ratchet and then crank back and forth until strap is tight.

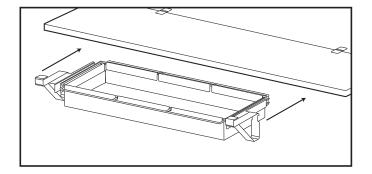


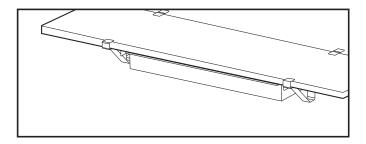


## All done!

Now, don't be shy we'd love to see your bed storage's new home!

@floyddetroit #thefloydbed

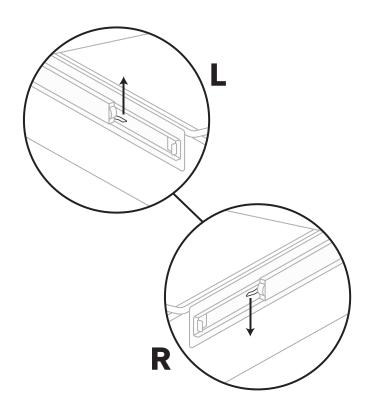






## Disassembling your Under Bed Storage

To remove the basket from the bed, locate the red finger releases on both sides of the basket. On the left handed side of the basket lift up and on the right push down. You will now be able to pull the basket out.



#### **AWARNING**

#### ASSEMBLY:

Use extra caution when assembling and have someone assist you. Do not change the specification for modify this product or use for any other purpose beyond its intended use as a storage basket for the Floyd Bed Frame. Incorrect assembly can cause product to fail and cause personal injury. Double check that all drawer slides are engaged and ratchet straps are tightened before use.

#### USAGE:

Remove all packaging before first use. Check periodically that all drawer slides are securely engaged and in place. The bed frame end supports, drawer slides and storage basket are only intended as shown for use with the Floyd Bed Frame. The storage basket is only meant for indoor use. The storage basket has a weight capacity of 100lbs. Loading it with more than the above capacity can cause personal risk and injury.

#### CHILDREN:

Exercise caution when children are near or sitting on the Floyd Bed Frame. Do not allow children to play under or in storage basket. There is a risk of injury from not following these warnings. Keep all packaging and parts away from children. There is a risk of choking or suffocation.

#### CARE:

The storage basket is made from 100% cotton canvas. For regular cleaning the basket can be vacuumed or spot cleaned with laundry soap diluted in hot water and a rag. The canvas basket can be removed from the wire frame for cleaning by releasing the velcro strips holding it to the frame. Hang to dry. The steel bed frame end supports can be cleaned with a damp rag. Do not machine wash or dry the canvas basket.

#### CONTACT

Have a question, comment, or suggestion? Just want to say hi?

hello@floydhome.com

FLOYDHOME.COM

Visit the Floyd Shop

The Floyd Shop 1948 Division St. Suite 101 Detroit, MI 48207 **FLOYDHOME.COM** 

